

AS5D99CS

STANDARD MATERIALS AND CONSTRUCTION

FRAME: .080" thk. (nominal) extruded aluminum, 6063-T52/T6 alloy. **BLADE:** .063" thk. (nominal) extruded aluminum, 6063-T52/T6 alloy.

Horizontal blades approximately 1" on center (nominal), vertical blades approximately 13/16" on center (nominal).

LOUVER FACE: Head and blades are contained within jambs, sill contains

jambs.

SCREENS: (When indicated, in a removable frame.)

½" flattened aluminum (.051" thick),

-or- ½" sq. mesh, intermediate double-crimped aluminum

wire, .063" dia.,

-or- ¹⁸/₁₆ mesh, .011" dia. aluminum wire, insect screen. **DRAIN PAN:** .060" thk. (nominal) formed aluminum with welded and

caulked end dams.

FINISH: Mill

OPTIONS

Finish - Baked Enamel, Kynar, Anodized

NOTES

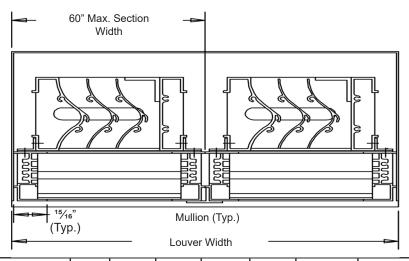
- 1. ½" nominal deduction will be made to the opening size given.
- 2. Louvers larger than the maximum factory assembled size will require field assembly of smaller louver sections.

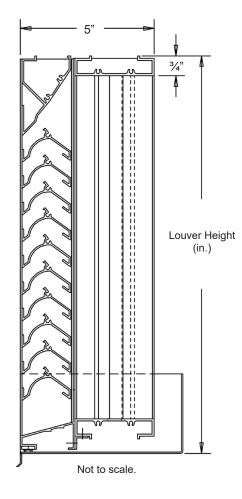
LOUVER SIZES

| Min Panel | Max Single Panel |
|-------------|------------------|
| 12"W x 12"H | 60"W x 96"H |

This louver has been tested to AMCA Standard 540 for Wind Borne Debris Impact Resistance and AMCA Standard 550 for High Velocity Wind Driven Rain.

See Page 2 for seal and listing information.





Nominal Deductions will be made to the opening size given.

In the interest of product development, Airline Louvers reserves the right to make changes without notice.

| Item # | Otr | Width | Height | Width | Height | Mullion | Type | Location | | | S S S S S S S S S S S S S S S S S S S |
|---------|---|-------|-------------|-------|---------|---------|------|----------|--|-------------------|---------------------------------------|
| Item # | em # Qty Opening Size | | Louver Size | | Mullion | Screens | | | | <u>Union Made</u> | |
| Arch. / | Eng. : | | | | | EDR: | | ECN: | | Job: | |
| Contr | actor: | | | | | | | | | | |
| Pr | oject: | | | | | Date: | | DWN: | | DWG: | |
| 1000 | 1020 Prince Frederick Phys. Crit. 205 - Prince Frederick MD 20007 - Phys. (F20) 420 7070 - Few (F20) 420 7070 | | | | | | | | | | |



AS5D99CS

PERFORMANCE DATA

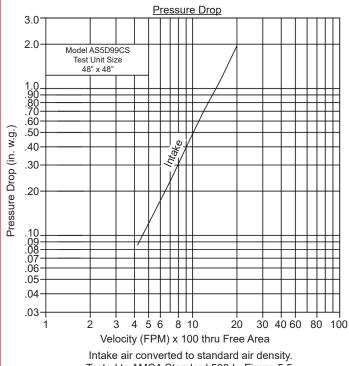
Pressure Drop: .47 in. wg at 1000 fpm

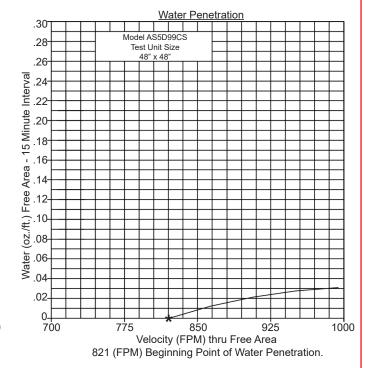
Free Area: 6.85 sq.ft.(43%) for 48"W x 48"H sample tested in accordance with AMCA Standard 500-L.

Beginning Point of Water Penetration: 821 fpm (5623 cfm)

Class "A" Rating with 100% efficiency at 3 in. rain fall at intake velocity of 1623 fpm (8,509 cfm) at wind speed of 29 mph. Class "A" Rating with 100% efficiency at 8 in. rain fall at intake velocity of 1420 fpm (7,444 cfm) at wind speed of 50 mph. Testing based on 48" x 48" based on AMCA Standard 500-L.

Ratings do not include effects of a screen.





Tested to AMCA Standard 500-L, Figure 5.5.

Free Area (sq.ft.)

| | | Width (in.) | | | | | | | | | |
|----------|-----|-------------|------|------|------|-------|-------|-------|-------|-------|--|
| | | 12" | 18" | 24" | 30" | 36" | 42" | 48" | 54" | 60" | |
| | 12" | .24 | .39 | .53 | .68 | .83 | .97 | 1.12 | 1.26 | 1.41 | |
| | 24" | .66 | 1.06 | 1.45 | 1.84 | 2.24 | 2.63 | 3.03 | 3.42 | 3.82 | |
| <u> </u> | 36" | 1.08 | 1.72 | 2.37 | 3.01 | 3.65 | 4.30 | 4.94 | 5.59 | 6.23 | |
| ıt (in.) | 48" | 1.49 | 2.39 | 3.28 | 4.17 | 5.07 | 5.96 | 6.85 | 7.75 | 8.64 | |
| Height | 60" | 1.91 | 3.05 | 4.20 | 5.34 | 6.48 | 7.62 | 8.77 | 9.91 | 11.05 | |
| I | 72" | 2.33 | 3.72 | 5.11 | 6.50 | 7.90 | 9.29 | 10.68 | 12.07 | 13.46 | |
| | 84" | 2.75 | 4.39 | 6.03 | 7.67 | 9.31 | 10.95 | 12.59 | 14.23 | 15.87 | |
| | 96" | 3.16 | 5.05 | 6.94 | 8.83 | 10.72 | 12.61 | 14.51 | 16.40 | 18.29 | |



0

AS5D99CS

Wind Driven Rainwater Penetration Test Conducted to AMCA Standard 500-L.

Test size 1m x 1m (39.7" x 39.7") core area nominal. Louver Free Area 5.24 square feet.

| Core Ventilation (m/s) | 0.0 | 0.5 | 1.0 | 1.5 | 2.0 | 2.5 | 3.0 | 3.5 | 4.0 | 4.5 | 5.0 | Rain Fall / MPH |
|-----------------------------|-----|-----|-----|-----|-----|-----|-----|-------|-------|-------|--------|--------------------------|
| FPM | - | - | - | - | - | - | - | - | 790 | 890 | 987 | |
| Free Area Ventilation (cfm) | - | - | - | - | - | - | - | - | 8,509 | 9,577 | 10,623 | 3 in. / hr. rain fall |
| Free Area Velocity (fpm) | - | - | - | - | - | - | - | - | 1623 | 1827 | 2026 | and |
| Effective Rating Class | Α | Α | Α | Α | Α | Α | Α | А | Α | А | В | 29 mph Velocity |
| Effectiveness Ratio (%) | - | - | - | - | - | - | - | - | 100 | 99.9 | 96.9 | Velocity |
| FPM | - | - | - | - | - | - | - | 691 | 791 | 889 | 983 | a |
| Free Area Ventilation (cfm) | - | - | - | - | - | - | - | 7,444 | 8,521 | 9,570 | 10,580 | 8 in. / hr. rain fall |
| Free Area Velocity (fpm) | - | - | - | - | - | - | - | 1420 | 1625 | 1825 | 2018 | and |
| Effective Rating Class | Α | Α | Α | Α | Α | Α | Α | Α | Α | А | В | 50 mph Velocity |
| Effectiveness Ratio (%) | - | - | - | - | - | - | - | 100 | 99.9 | 99.8 | 97.7 | velocity |

Wind Driven Rain Penetration Classifications

| Class | Effectiveness % |
|-------|-----------------|
| А | 100 to 99% |
| В | 98.9% to 95% |
| С | 94.9% to 80% |
| D | Below 80% |

Discharge Loss Coefficient Classifications

| Class | Discharge Loss Coefficient |
|-------|-------------------------------|
| 1 | 0.4 and above |
| 2 | 0.3 to 0.399 |
| 3 | 0.2 to 0.299 |
| 4 | 0.199 and below |

Discharge Coefficient

Intake Cd = .17 (CLASS 4)

Class 1 Loss Coefficient has the least resistance to airflow.

- 1. Core area is the front opening of a louver assembly with the blades removed.
- 2. Core area velocity is the airflow rate through the louver divided by the core area (39.37" x 39.37").
- 3. Free area is the minimum area through which air can pass. It is determined by multiplying the sum of the minimum distance between intermediate blades, top blade and head, bottom blade and sill, by the minimum distance between jambs.
- 4. Discharge loss coefficient is calculated by dividing a louver actual airflow rate vs. a theoretical airflow for the opening, providing an indication of the louver air flow characteristics.



HIGH VELOCITY RAIN RESISTANT WITH BLADES FULLY OPEN AND IMPACT RESISTANT LOUVER Basic Protection Level D

Airline Louvers certifies that the Model AS5D99CS shown herein is approved to bear the AMCA Listing Label. The ratings shown are based on tests and procedures performed in accordance with AMCA Publications and comply with the requirements of the AMCA Listing Label Program.

The AMCA Listing Label applies to High Velocity Rain Resistant and Wind Borne Debris Impact Resistant Louvers.



Airline Louvers certifies that the Model AS5D99CS shown herein is licensed to bear the AMCA Seal. The ratings shown are based on tests and procedures performed in accordance with AMCA Publication 511 and comply with the requirements of the AMCA Certified Ratings Program. The AMCA Certified Ratings Seal applies to Air Performance, Water Penetration, and Wind Driven Rain only.

1020 Prince Frederick Blvd. Suite 305 • Prince Frederick, MD 20687 • Phone: (570) 420-7079 • Fax: (570) 420-7078